
Call **800.959.0299** to speak with a sales representative or visit us on the web at **www.analyticaltechnology.com** 



# **Dissolved**Oxygen**Monitor** Model Q46D

| Dissolved Oxygen |
|------------------|
| MODELQ46D        |
|                  |



**Top Right:** Optical Sensor **Bottom Left:** Galvanic Membrane Sensor

**Dissolved Oxygen Monitoring** is critical to stable operation of biological processes in wastewater treatment plants. Whether it be fine bubble aeration, coarse bubble aeration, surface aeration, or brush aerators, maintaining the proper D.O. level will produce better results. The Q46D is ideal for control applications where reliable performance is required 365 days a year.

Improve Performance & Reduce Maintenance Costs





#### **INTRODUCTION.**

Dissolved Oxygen monitoring is critical for aeration system process control. Optimization of the biological process, whether it's removal of organic material, nitrification, or nitrification/denitrification, depends on maintaining proper D.O. levels. Controlling air flow to within the optimal range eliminates excess aeration, which translates into significant energy savings.

ATI's Model Q46D Dissolved Oxygen Monitor is designed to provide reliable oxygen measurement and help reduce operating costs. Two types of sensing technologies are available for use with the Q46D system: Membraned Electrochemical and Optical (fluorescence). Both sensors will provide reliable long-term performance with minimal maintenance. No hardware modifications are required to change from one sensor type to the other. The monitor can be configured for AC or DC power supplies, and a portable battery-powered unit is available to meet a variety of monitoring needs.

When process conditions require frequent sensor cleaning, our unique Q-Blast Auto-Cleaner can be used to keep the system operating nearly maintenance free. This time-proven system has been instrumental in providing years of worry free operation.

Q46D Monitors provide the *Flexíbílíty* You *Need* for Any Application

### FEATURES.

**Sensor Options.** Choice of using either optical or galvanic membraned sensors. Electronics handle either sensor option without adjustments or special programming.

**Auto-Cleaning.** Automatic "Air Blast" sensor cleaning system available for reducing maintenance in applications where sensor fouling is a problem.

**Cal Check.** Automatic calibration check at the end of an auto-clean cycle ensures sensor is clean and responding to changing oxygen concentration.

**AC or DC Power Options.** Power options include universal 90-260 VAC or 12-24 VDC.

**Analog Output Options.** Two isolated 4-20 mA outputs are standard, with an option for a third output if required. Default setting provides analog outputs for D.O. and temperature.

**PID Output.** Standard PID control function assignable to one analog output.

**Digital Communications.** Three digital communication protocols are available: Profibus DP Modbus RTU or Ethernet IP.

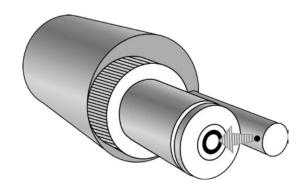
**Relay Outputs.** Three SPDT relays are standard, with relay functions programmable for alarm, control, or trouble indication. An additional three internal low-power relays provide control of the automatic sensor cleaning function.

**Flexible Mounting.** NEMA 4X (IP-66) enclosure is suitable for wall, pipe, or panel mounting.

**Clear Display.** Back-lit large LCD display provides clear visibility in any lighting conditions. A scrolling second line on the display provides additional information and programming prompts.

#### **AUTOMATIC SENSOR CLEANING.**

While both sensor types are capable of providing reliable dissolved oxygen readings, neither will function reliably unless the face of the sensor is kept clean. Over time, the treatment process deposits a biologically active film onto the surface of the sensor which impedes the transfer of oxygen. This build up can cause sluggish response to changing oxygen concentrations and inaccurate oxygen values. The removal of this film, and other solids that may adhere to the sensor, is critical to the integrity of the oxygen readings. Sensor cleaning can be performed manually, but it's time consuming and often neglected when other maintenance needs take precedence.



# Trust the Orígínal Air-Blast System.





ATI's Q-Blast option provides the ideal answer for automatic Dissolved Oxygen sensor cleaning. Employing a unique "air-blast" cleaning method, sensors can be cleaned as often as necessary without operator attention. Pulses of pressurized air delivered through a nozzle at the tip of the sensor remove accumulated solids from critical sensing surfaces, resulting in accurate and reliable measurements.

The Q-Blast Auto-Clean assembly is housed in a NEMA 4X enclosure suitable for indoor or outdoor use. The system includes an integral compressor and air-pulse control components, with a power supply for the entire air supply system incorporated into the design. A simple connection to the Q46D monitor provides the sequencing for the system and allows the operator to select cleaning frequencies as often as once every hour to as little as once every 999 hours. To insure performance in extreme cold conditions, a thermostatically controlled heater is included in the assembly, allowing operation down to -40°C.

A Blast of Air keeps the Auto-Clean Sensor Clean!



#### **OPTICAL SENSOR.**

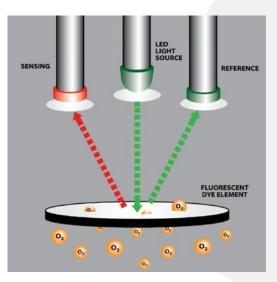
The optical DO sensor operates on a light-based principle called "fluorescence" which is a type of luminescence. Certain chemical compounds will absorb one type of light energy, and then emit a different type of light energy. This light emission is called luminescence.

The active portion of the sensor has a metal-based compound embedded in a structural matrix. A light source inside the sensor illuminates this compound which absorbs light at a specific wavelength. The compound then emits light at a different wavelength which is picked up by a photodetector within the sensor. As oxygen diffuses into the active sensor material it interacts with the light absorbing compound and interferes with the emission reaction. This interaction, called quenching, causes the light absorbing material to release energy in a form other than light. The degree of quenching is proportional to the concentration of dissolved oxygen. The quenching reaction is reversible, which allows this sensor to measure increasing and decreasing concentrations of oxygen.

## Optical Sensor Reduces Maintenance



Auto-Clean Optical Sensor



Sensor Operation

Optical sensors do not have internal electrolyte, so maintenance of this type of sensor is limited to changing the optical element. Over time, the element will lose the ability to absorb light due to a process called "bleaching". With some sensors, this process is greatly accelerated when it is exposed to direct sunlight, and will cause irreversible damage to the sensor element.

ATI's optical sensor element is designed to last a several years in normal operation. The sensor design allows for exposure to direct sunlight without damaging the sensor element.

| Range                  | 0-40 PPM  |
|------------------------|---|
| Wetted Materials       | PVC   |
| <b>Optical Element</b> | Replacement Disk, 2-5 year life                               |
| Cable Length           | 30 ft (9.2 m) standard<br>200 ft (61 m) max with junction box |

**OPTICAL SENSOR SPECIFICATIONS** 

| <b>Response Time</b> | 90% in 3 minutes              |
|----------------------|-------------------------------|
| Operating Temp.      | -5 to 50°C                    |
| Size                 | 2.4" D x 5.5" L (6.1 x 14 cm) |
| Weight               | 2 lbs (0.9 kg)                |

#### **GALVANIC MEMBRANED SENSOR.**

Membraned type D.O. sensors have been used for D.O. monitoring and control for over 40 years and have proven to be consistently accurate and reliable. Properly designed, a membraned sensor will provide continuous service for a year or more without maintenance of any kind.

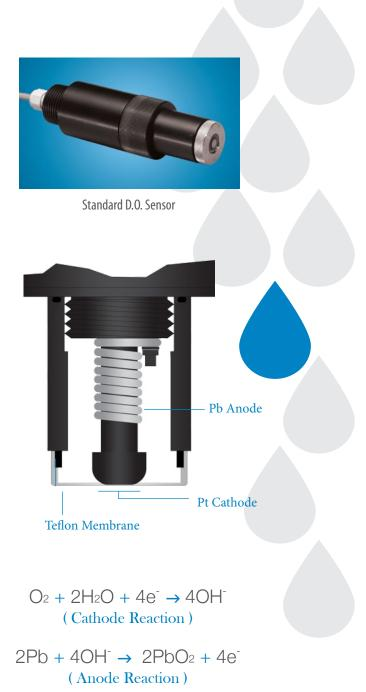
Galvanic oxygen sensors function in much the same way as a battery. The sensing elements consist of platinum cathode and lead anode, with a durable Teflon membrane isolating the sensor system from the liquid being measured. Oxygen diffuses through the membrane and is reduced to hydroxide ion on the surface of the cathode. This reaction generates current between the platinum and lead electrodes which is proportional to oxygen concentration. An RTD temperature element measures water temperature and corrects the sensor signal for its effect. The result is a D.O. measurement that's accurate over an operating range of -5-50°C.

#### **OUR SENSOR MAKES SENSE.**

Both Standard and Auto-Clean sensors use the same rebuildable D.O. cartridge. A durable 5-mil membrane insures that these sensors perform reliably in the most demanding applications, and a 2-mil membrane is available if faster response if needed. Modular design allows easy removal of the cartridge for service, eliminating the need for membrane changes out on the aeration tank. Spare cartridges can be prepared on the bench and quickly swapped to minimize downtime when service is required. Better yet, sensor cartridges can be rebuilt at very little cost.

The D.O. cartridge holders for both types of sensors contain a preamplifier potted in the holder assembly. This preamp reduces the potential for electrical interference with sensor signals and allows sensor cables to be extended long distances without signal loss.

For applications where measurements need to be made in a closed system, a flow-type D.O. sensor is also available with a number of options for flowcells to meet specific applications. Your ATI representative can assist with your selection.



Auto-Clean Sensor

#### **GALVANIC SENSOR SPECIFICATIONS**

| Range             | 0-40 PPM  |
|-------------------|---|
| Wetted Materials  | Noryl, PVC, & 316SS   |
| Membrane/Response | 5 mil - 90% in 3 minutes (standard)<br>2 mil - 90% in 1 minute (optional) |
| Cable Length      | 30 ft. (9.2 m) standard<br>1000 ft. (307 m) max. with junction box        |
| Operating Temp.   | -5 to 50°C  |
| Size (Auto-Clean) | 2.4" D x 5.5" L (6.1 x 14 cm)   |
| Weight            | 2 lbs (0.9 kg)  |
| Size (Standard)   | 1.8″ D x 6″ L (cm)  |
|                   |   |

### Q46D SPECIFICATIONS

#### ELECTRONIC MONITOR

| Display Range                | 0 - 40.00 PPM (or mg/L); 0-200% saturation  |
|------------------------------|---|
| Accuracy                     | 0.5% of selected range or 0.02 PPM  |
| Repeatability                | 0.3% of selected range or 0.01 PPM  |
| Non-Linearity                | 0.1% of selected range  |
| Temperature Drift            | 0.01% of span/°C  |
| Power                        | 90-260 VAC, 50/60 Hz, 10VA max.;<br>12-24 VDC, 500 mA max.                                  |
| Analog Outputs               | Two isolated 4-20 mA, 500Ω load max.<br>(3rd output optional)                               |
| Relays                       | Three SPDT, 6A @250 VAC, 5A @24VDC<br>(3 additional SPST non-isolated, 1A @30 VDC optional) |
| Display                      | 4 digit, 0.75" numeric LCD with 12 character second line,<br>LED back light.                |
| Enclosure                    | NEMA 4X (IP-66) Polycarbonate, V-0 flammability   |
| <b>Operating Temperature</b> | -20 to 60°C (-4 to 140°F)   |
| Weight                       | 4 lbs. (1.8 kg); Auto-Clean version: 18lbs (8.1 kg)   |
| Sensor Options               | Optical Fluorescensce Quenching or Membrane-Covered Galvanic (flow type or submersible)     |
|                              |   |

#### **NOTES:**

- 1 All systems with membraned sensors are supplied with one package of membranes, one 120 cc bottle of electrolyte, and one spare parts kit.
- 2 Pipe mount requires two 2" U-bolts (47-0005).
- 3 When Auto-Clean option is selected you must also select option 3 in Suffix E.

#### **ALSO AVAILABLE!**

For simple D.O. applications that don't require relays, extra outputs, or digital communications, ATI also supplies a Loop-Powered 2-wire transmitter, model Q45D. Using either optical or membraned type sensor, this unit provides a more economical measurement option, especially if multiple sensors are needed.



Œ



**Email** sales@analyticaltechnology.com

Analytical Technology, Inc.

6 Iron Bridge Drive

Fax 610.917.0992

Collegeville, PA 19462

Phone 610.917.0991

Toll-Free 800.959.0299

Analytical Technology Unit 1 & 2 - Gatehead Business Park Delph New Road, Delph Saddleworth OL3 5DE Phone 01457 873 318 Fax 01457 874 468 Email sales@atiuk.com

#### ORDERING INFORMATION

Model Q46D-A-B-C-D Dissolved Oxygen Monitor

| <b>Suffix A - Power</b><br>1 - 100-240 VAC, +/-10%, 50/60 Hz<br>2 - 12-24 VDC, (requires 300 mA)<br>3 - 90-260 VAC, 50/60 Hz. with Auto-Clean assembly<br>4 - 12 VDC with Auto-Clean assembly (requires 1.0 A)   |
|--|
| <ul> <li>Suffix B - Sensor Type</li> <li>1 - Submersible sensor with 15 ft cable</li> <li>2 - Submersible sensor with 30 ft cable</li> <li>3 - Auto-Clean sensor with air nozzle and 30 ft cable</li> <li>4 - Auto-Clean sensor with air nozzle and 60 ft cable</li> <li>5 - Flow type Membraned sensor with 25 ft interface cable<br/>(select flowcell from options list)</li> <li>6 - Optical D.O. Sensor with cleaner nozzle, 30 ft (10 m) cable</li> <li>7 - Optical D.O. Sensor with flowcell assembly</li> </ul> |
| Suffix C - Membrane Type<br>1 - 5 mil (standard)<br>2 - 2 mil<br>3 - Not applicable (for optical sensor)   |
| Suffix D - Digital Output  |

) cable

- 1 None
- 2 Profibus-DP
- 3 Modbus-RTU
- 4 Ethernet-IP

#### ACCESSORIES

**00-0628** Submersion mounting bracket kit for standard sensors **00-0629** Mounting kit for Auto-Clean sensor with rag shedder 07-0100 Junction Box, NEMA 4X 31-0038 7-conductor optical sensor cable, 300 ft max. **31-0001** 5-conductor sensor interconnect cable (max. 1000 ft) 00-0624 Mounting bracket kit for Auto-Clean sensor 45-0043 Pipe adapter for Auto-Clean sensor 05-0094 Panel mount bracket kit **47-0005** 2"U-bolt, 304SS 00-1637 Q-Blast Assembly with Power J-Box and Mounting Rails **00-0625** 1-1/2 flow tee assembly 00-0043 Constant-head flowcell **00-1522** Sealed flowcell

Visit Us on the Web: www.analyticaltechnology.com

**Represented by:**